F-150 LIGHTNING

SINGLE-SPEED TRANSMISSION

2025 F-150 4X4 SUPERCREW 145" WHEELBASE 131KWH EXT BAT-SINGLE CHGR

CARBONIZED GRAY METALLIC INTERIOR ACTIVE X TRIMMED SEATS

EXTERIOR

- BOX LIGHTING-LED
- HEADLAMPS AUTO HIGH BEAM
- LED PROJECTOR W/ DYNAMIC BENDING HEADLAMPS
- MEGA POWER FRUNK
- PICKUP BOX TIE DOWN HOOKS
- POWER MIRRORS FOLDABLE
- TWIN PANEL MOONROOF

INTERIOR

- PWR FRT PASS
- 12" DIGITAL INSTRMNT CLSTR
- 2ND ROW HEATED SEATS
- ACTIVEX WRAPPED STR WHEEL
- AUTO-DIM REARVIEW MIRROR

(MSRP)

175.00

500.00

- ILLUMINATED ENTRY
- SLIDING REAR WINDOW W/

FUNCTIONAL

- 360-DEGREE CAMERA
- ADAPTIVE CRUISE CONTROL • B&O SOUND SYSTEM, 8 SPKR
- BLIS W/CROSS-TRAFFIC ALERT
- CLASS IV TRAILER HITCH • TOW TECHNOLOGY PKG
- EVASIVE STEERING ASSIST
- FORDPASS™ CONNECT
- FORWARD SENSING SYSTEM
- LANE-KEEPING SYSTEM • PHONE AS A KEY
- PRE-COLLISION ASSIST W/AEB
- WIRELESS APPLE CARPLAY® AND ANDROID AUTO™

SAFETY/SECURITY

- ADVANCED SECURITY PACK AIRBAGS - FRONT SEAT
- MOUNTED SIDE IMPACT
- AIRBAGS SAFETY CANOPY® • LED CTR HIGH MNT STOP LAMP
- PERIMETER ALARM
- SOS POST-CRASH ALERT SYS™

WARRANTY

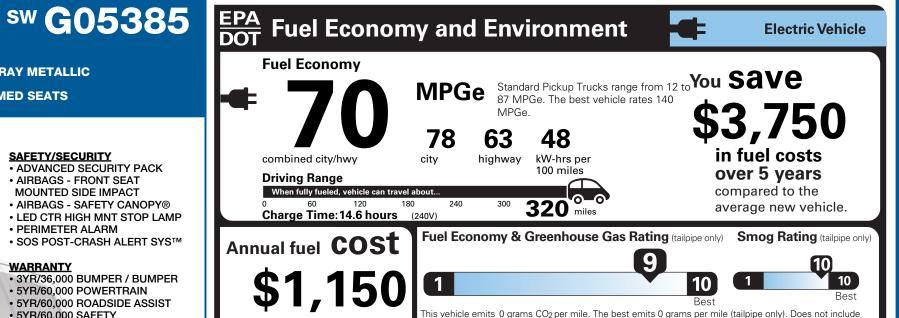
- 3YR/36,000 BUMPER / BUMPER
- 5YR/60,000 POWERTRAIN 5YR/60.000 ROADSIDE ASSIST
- 5YR/60,000 SAFETY

(MSRP)

77,670.00

2.195.00

- **RESTRAINT SYS**
- 8YR/100,000 ELECTRIC **VEHICLE COMPONENTS**



emissions from generating electricity, learn more at fueleconomy.gov.

Actual results will vary for many reasons, including driving conditions and how you drive and maintain your vehicle. The average new vehicle gets 28 MPG and costs \$9,500 to fuel over 5 years. Cost estimates are based on 15,000 miles per year at \$.16 per kW-hr. MPGe is miles per gasoline gallon equivalent. Vehicle emissions are a significant cause of climate change and smog.

fueleconomy.gov

Calculate personalized estimates and compare vehicles









GOVERNMENT 5-STAR SAFETY RATINGS

Overall Vehicle Score

Based on the combined ratings of frontal, side and rollover. Should ONLY be compared to other vehicles of similar size and weight.

Frontal Driver Crash Passenger

Side Front seat Crash Rear seat

Should ONLY be compared to other vehicles of similar size and weight.

Based on the risk of injury in a side impact

Based on the risk of injury in a frontal impact.

 $\star\star\star\star$ Rollover Based on the risk of rollover in a single-vehicle crash

Star ratings range from 1 to 5 stars ($\star \star \star \star \star$), with 5 being the highest. Source: National Highway Traffic Safety Administration (NHTSA). www.safercar.gov or 1-888-327-4236



WARNING: Operating, servicing and maintaining a passenger vehicle, pickup truck, vehicle can expose you to chemicals including phthalates and lead, which are known

California to cause cancer and birth defects or other reproductive harm. To mininize exposure, wear gloves or wash your hands frequently when servicing your vehicle.



The FordPass Connect™ modem is active and sending vehicle data (e.g., diagnostics) to Ford. See in-vehicle Settings for connectivity options.

FordPass Connect™ service and FordPass™ App required for certain remote features (see Ann Terms for more information Connected service and related feature functionality is subject to compatible AT&T-network availability. Evolving technology cellular networks may affect functionality and availability, or continued provision of some features, prohibiting them from functioning. Message and data rates may apply. See your local Ford website for our privacy policy

RAMP ONE **TOTAL MSRP CH35** CONVOY RAMP TWO

ITEM #:

This label is affixed pursuant to the Federal Automobile

Information Disclosure Act. Gasoline, License, and Title Fees, State and Local taxes are not included. Dealer installed

options or accessories are not included unless listed above.

24-M07Y O/T 2

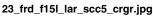
I439 R 6B 2A6 555 003850 04 22 25

For more information go to www.P65Warnings.ca.gov/passenger-vehicle.





www.ford.com/help/privacy-terms







- HEADLAMPS AUTOLAMP (ON/OFF)
- LOCKING REMOVABLE TAILGATE WITH TAILGATE ASSIST
- POWER UP/DOWN FRONT HOOD POWER UP/DOWN TAILGATE

INCLUDED ON THIS VEHICLE

OPTIONAL EQUIPMENT/OTHER
.20" ALLOY DARK CARBONIZED GRA

FRONT LICENSE PLATE BRACKET

BLUECRUISE EQUIP: 90DAY TRIAL 18" SPARE WHEEL AND TIRE

MOBILE POWER CORD (120V/240V)

EQUIPMENT GROUP 511A

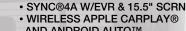
ZERO EMISSIONS VEHICLE .275/60R20 BSW ALL-SEASON **ELECTRIC DRIVE REGULAR AXLE**

8550# GVWR PACKAGE

•LARIAT SERIES

• 10-WAY PWR DRV & MULTI-ADJ

- 1TOUCH UP/DOWN DR/PASS WIN
- A/C W/DUAL CLIMATE CONTROL
- AMBIENT LIGHTING
- HTD/VENTILATED FRT SEATS
- INTERIOR WORK SURFACE • PEDALS - POWER ADJUSTABLE
- **DEFROST & PRIVACY GLASS**





BASE PRICE \$76,995.00 TOTAL OPTIONS/OTHER 675.00

TOTAL VEHICLE & OPTIONS/OTHER **DESTINATION & DELIVERY**





Proudly designed and engineered in Michigan by the Ford Model e Electric Model e Vehicle Team.

\$79,865.00

Whether you decide to lease or finance your vehicle, you'll find the choices that are right Ford Credit for you. See your dealer for details or visit www.ford.com/finance.